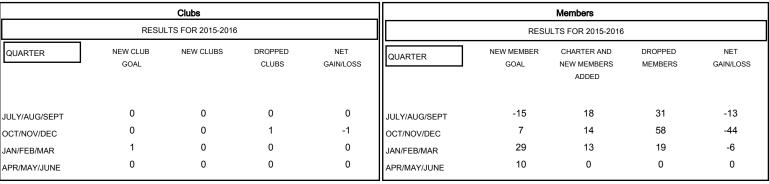


## MONTHLY MEMBERSHIP PROGRESS REPORT

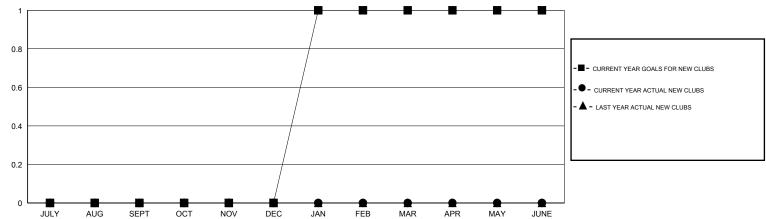
## District 26 M6

Results as of: 2/29/2016

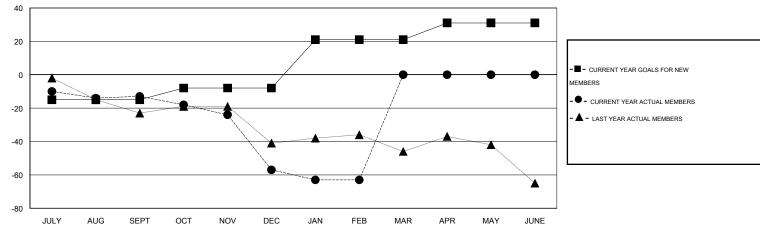
GMT: HAL GRIFFIN LOCATION MISSOURI GMT CA 1



## GOALS AND ACTUAL NEW CLUBS CUMULATIVE







DROPPED CLUBS: 1  DROPPED MEMBERS		22 CLUBS OF 50 ADDED 1 OR MORE NEW MEMBERS	GENDER DISTRIBU MALE FEMALE	TION 805 (70.86%) 331 (29.14%)	
DECEASED	8	CLICK HERE FOR HEALTH ASSESSMENT DATA	FAMILY UNIT MEMBERS		255
CLUB CANCELLED	14				126
OTHER	86		HEAD OF HOUSEHOLD		-
TOTAL	108		NON-HEAD OF HOUSEHOLD		129